# WEST VIRGINIA Under TrumpCare

#### would lose 22,914 jobs

by 2022

That's like lll% of jobs in WV's mining & logging industry.



### would lose 24,938 jobs

by 2022

That's like 178% of jobs in NV's mining & logging industry.

# MAINE Under TrumpCare

### would lose 3,637 jobs by 2022

That's like 152% of jobs in ME's mining & logging industry.

### NEW MEXICO Under TrumpCare would lose 49,513 jobs by 2022 That's like

1 nats like 188% of jobs in NM's manufacturing industry.



# NEW MEXICO Under TrumpCare

#### would lose 49,513 jobs

by 2022

@JECDEMS

That's like 35% of NM's jobs in the education & health services industry.

### NEVADA Under TrumpCare would lose 24,938 jobs by 2022 That's like 79% of jobs in NV's arts, entertainment, & recreation industry.

# COLORADO Under TrumpCare

#### would lose 55,989 jobs

by 2022

@JECDEMS

That's like losing all jobs in CO's arts, entertainment, & recreation industry.

### MISCONSIN Under TrumpCare would lose 10,838 jobs by 2022 That's like 27% of jobs in WI's arts. entertainment, & recreation industry.

# ARIZONA Under TrumpCare

#### would lose 60,174 jobs

by 2022

That's like 151% jobs in AZ's arts, entertainment, & recreation industry.



## COLORADO Under TrumpCare

#### would lose 55,989 jobs

by 2022

That's like 40% of jobs in CO's manufacturing industry.





#### would lose 81,385 jobs

2022

@JECDEMS

That's like 39% of jobs in OH's construction industry.

# INDIANA Under TrumpCare

#### would lose 30,610 jobs

by 2022

@JECDEMS

That's like 23% of jobs in IN's construction industry.



#### would lose 81,385 jobs

That's like 12% of jobs in OH's manufacturing industry.



2022



#### would lose 60,174 jobs

That's like 37% of jobs in AZ's manufacturing industry.



2022



### of jobs in Albuquerque.

- That's like 13%
- by 2022

#### would lose 49,513 jobs

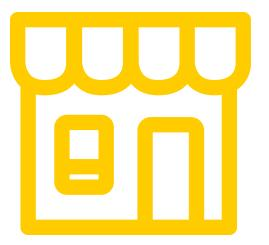
### NEW MEXICO Under TrumpCare



#### would lose 55,989 jobs

by 2022

That's like 30% of jobs in Boulder.



# NEVADA Under TrumpCare

#### would lose 24,938 jobs

by 2022

That's like 11% of jobs in Reno.





by 2022

That's like 162% of jobs in Springfield.

would lose 81,385 jobs

# OHIO Under TrumpCare

## WISCONSIN Under TrumpCare

#### would lose 10,838 jobs

by 2022

That's like 16% of jobs in Janesville.

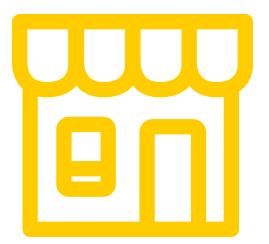


## INDIANA Under TrumpCare

#### would lose 30,610 jobs

by 2022

That's like 59% of jobs in Muncie.

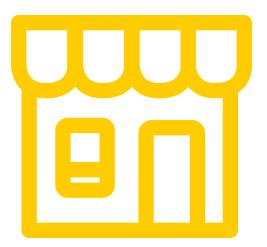


## ARIZONA Under TrumpCare

#### would lose 60,174 jobs

by 2022

That's like 89% of jobs in Flagstaff.



### MISSOURI Under TrumpCare

#### would lose 18,207 jobs

by 2022

That's like 24% of jobs in Jefferson City.

